## CANTON CITY PUBLIC HEALTH-EPIDEMIOLOGICAL REPORT ON COVID-19



**Canton City Public Health** 

Stark County, Ohio



March 27, 2020 Epi Report

Background from www.cdc.gov: Coronavirus disease 2019 (COVID-19) is a respiratory illness that can spread from person to person. The virus that causes COVID-19 is a novel coronavirus that was first identified during an investigation into an outbreak in Wuhan, China.

Patients with COVID-19 have had mild to severe respiratory illness with symptoms of:

- Fever
- Cough
- shortness of breath

All data contained is preliminary and is subject to change as more information is reported to Ohio Department of Health (ODH). Data presented in this document is based on data as of 3.27.2020. Numbers from previous days are likely to change as more information is entered.

Counts and rates are based on date of illness onset. If onset date is unknown, the earliest known date is utilized.

Any rates based on counts less than 10 are considered unreliable and caution should be exercised when interpreting.

For questions regarding this report, please contact:

Amanda Archer aarcher@cantonhealth.org

Jessica Boley jboley@cantonhealth.org

Data is sourced from: coronavirus.ohio.gov, ODH data warehouse, and census.gov. "These data were provided by the Ohio Department of Health. The Department specifically disclaims responsibility for any analyses, interpretations or conclusions."

## CANTON CITY PUBLIC HEALTH-EPIDEMIOLOGICAL REPORT ON COVID-19

	Stark C	ounty Ep	oi Situati	onal Rep	port - CC	VID-19			
	Т	able 1 a	s of: 03/	27/2020	2:00PN	Л			
		Next re	port sche	duled: 3/3	0/2020				
Cases	Reported	d to Stark	LHDs	Cases Reported to ODH*					
Dat	ta as of 3.	27.2020 1	130	Dat					
Posi	itive	21		Posi	itive	1137			
Hospitalized		6	28.57% Hospi		talized	276	24.27%		
Deaths		2	9.52%	Dea	aths	19	1.67%		
	Des	criptive	Statistic	s of Cont	firmed C	ases			
St	ark Coun	ty			Ohio*				
	Gender			Gender					
Male	14	66.67%			Male	588	51.72%		
Female	7	33.33%			Female	546	48.02%		
Total	21				Total	1134	3 cases gend	erunknown	
Age Rang	ge (in Yea	rs)			Age Range (in Years)				
16	to	92	54		1	to	96	52	
Min	10	Max	Median		Min	10	Max	Median	
Race									
	White	Black	Other			White	Black	Other	
Count	13	3	5		Count	Not reported		d	
%	62%	14%	24%		%				
Ethnicity					Ethnicity				
	Hispanic	Non-Hisp	Unknown			Hispanic	Non-Hisp	Unknown	
Count	0	11	10		Count	Not reported			

## Illness Information - Stark County Only

47.6%

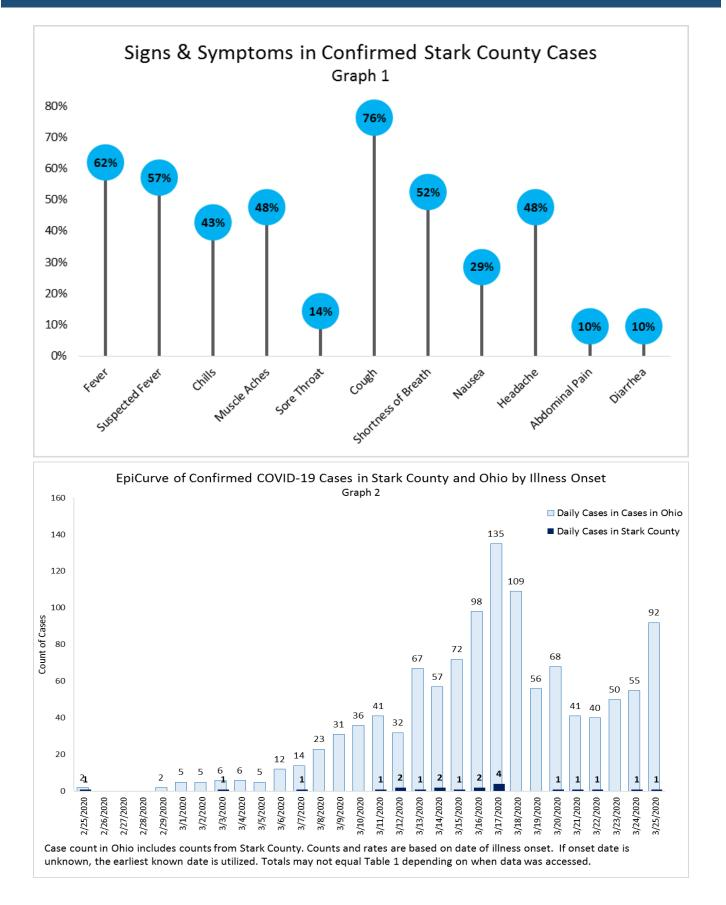
0.0%

%

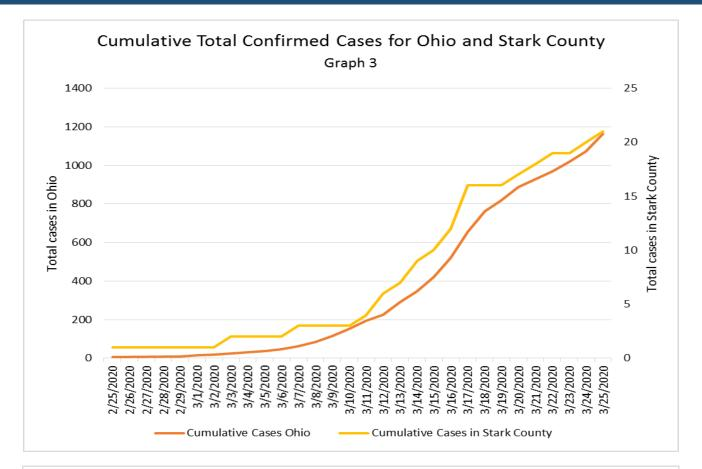
52.4%

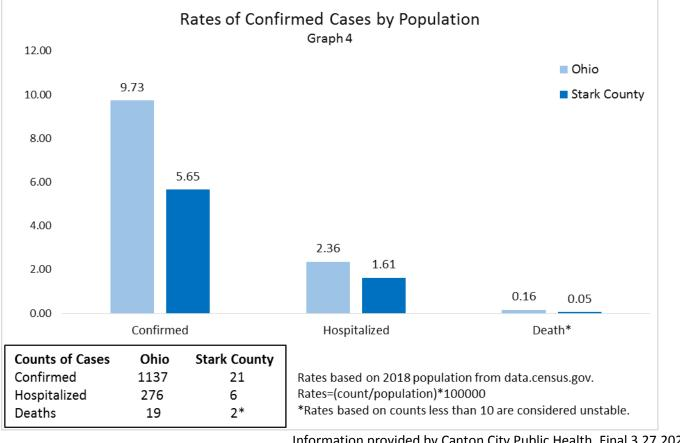
C	Onset Dat	е		Signs/Symptoms Reported by Cases					
2/25/20	through	03/25/20			Yes	No	% Yes		
				Fever	13	4	61.9%		
Н	ospitalize	d		Suspected Fever	12	3	57.1%		
Yes	6	29%		Chills	9	5	42.9%		
No	13	62%		Muscle Aches	10	6	47.6%		
Not reported	2	10%		Runny Nose	2	13	9.5%		
Pre-existing Conditions				Sore Throat	3	11	14.3%		
Yes	6	29%		Cough	16	1	76.2%		
No	15	71%		Shortness of Breath	11	6	52.4%		
lf hosp	italized, i	n ICU?		Nausea	6	11	28.6%		
Yes	3	50%		Headache	10	5	47.6%		
No	3	50%		Abdominal Pain	2	13	9.5%		
				Diarrhea	2	0	9.5%		
				Other	2	0	9.5%		

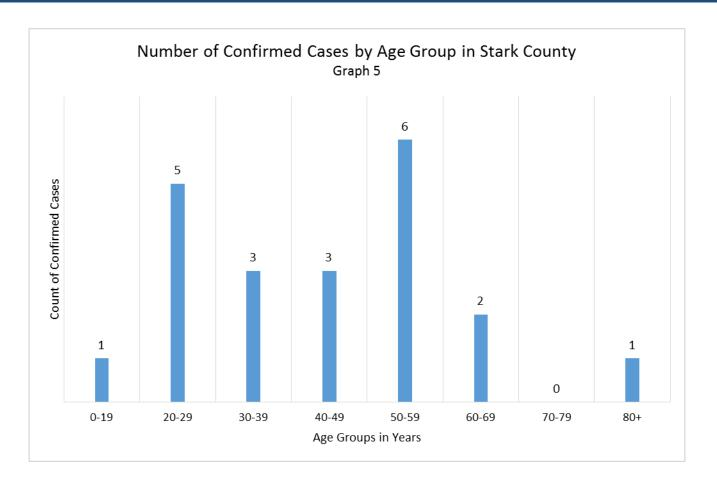
%



CANTON CITY PUBLIC HEALTH-EPIDEMIOLOGICAL REPORT ON COVID-19







## CANTON CITY PUBLIC HEALTH-EPIDEMIOLOGICAL REPORT ON COVID-19